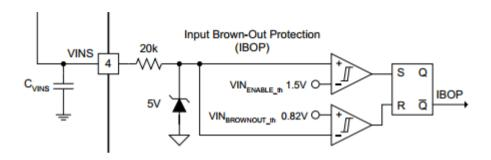
# Discrete brown-out solution for the UCC28180

**High Power Controllers Solutions Applications** 

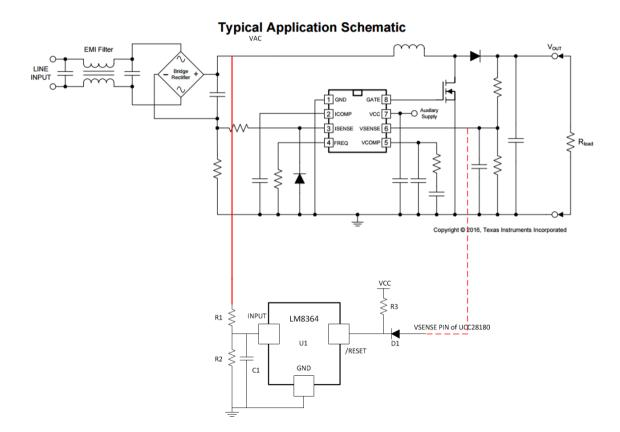
### **Brown out function of UCC28019A**



There is brown out function inside UCC28019A. UCC28180 does not have brown out function.

So discrete brown-out solution is needed for UCC28180.

#### Discrete brown-out function for the UCC28180



To apply brown out function with UCC28180, a external circuit with LM8364 is needed.

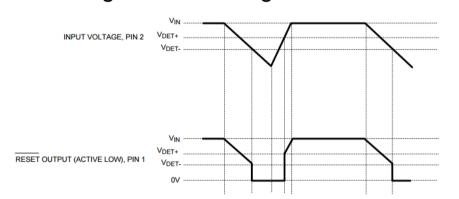
R1/R2 forms a resistor divider and connect to VAC to sensing input ac voltage.

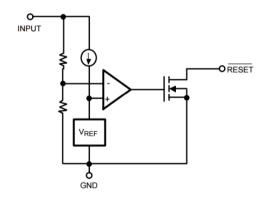
C1 is bypass capacitor of INPUT pin of LM8364.

The output of LM8364 is an open collector/drain which can be used to clamp the Vsense Pin of UCC28180 below 0.82V. Pull down Vsense pin will trigger OLP(open loop protection) to turn off UCC28180, and voltage of COMP is 0 in OLP fault mode, so ramp up would not be impacted.

## Calculation of discrete brown-out circuit

LM8364 is used for under voltage sensing circuits. Below is functional block diagram and timing waveforms of LM8364.

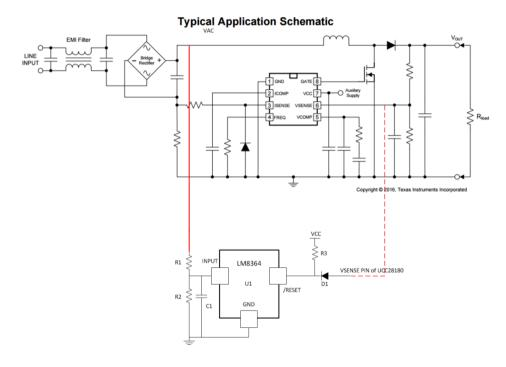




In this calculation, LM8364BALMF30 is selected.

$$V_{DFT}=3V, V_{DFT}=3.15V.$$

## Calculation of discrete brown-out circuit



Suppose, R2=806kohm.

And the brown out threshold of Vac is 80Vac

$$\frac{R2}{R1+R2}$$
**X**80**x**1.414=3

Then, R1=29.5Mohm

R3 is pull high resistor of /RESET pin.

R3=1.15Mohm

C1=47pF

With above components value, the brown in threshold is 84V.

Below is BOM for discrete brown-out circuit

U1	LM8364BALMF30
R1	29.5Mohm
R2	806kohm
R3	1.15Mohm
C1	47pF