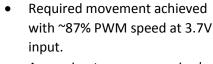
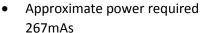
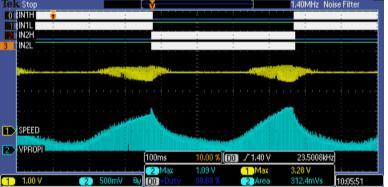


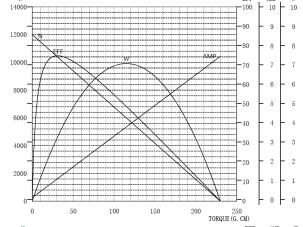
EFF AMP

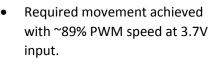




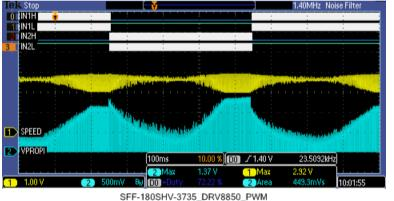


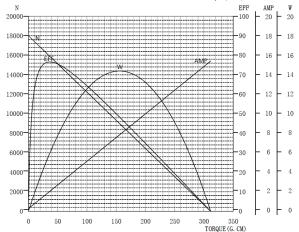
SFF-180SHV-3048\_DRV8850\_PWM





 Approximate power required 312mAs





- Required movement achieved with ~72% PWM speed at 3.7V input.
- Approximate power required 449mAs